# **Module 06: A European Crisis? Demographics and Immigration**

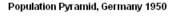
# Evidence 17: Population Pyramid for Germany, 1950, 2000, and 2050

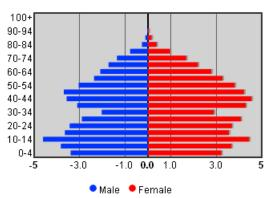


## **Questions to Consider**

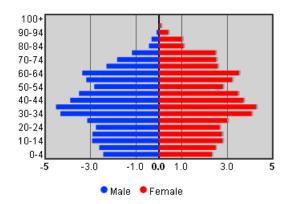
- What can you conclude from the graph below?
- How much will the average age of the population increase?
- What differences can you see in gender balance?
- What might the consequences of such changes be?

### **Data**





#### Population Pyramid, Germany 2000



#### Population Pyramid, Germany 2050

