Module 06: A European Crisis? Demographics and Immigration Evidence 16: Population Pyramid for France, 1950, 2000, and 2050



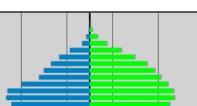
Questions to Consider

What can you conclude from the graph below?

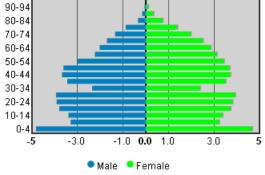
100+

- How much will the average age of the population increase?
- What differences can you see in gender balance?
- What might the consequences of such changes be?

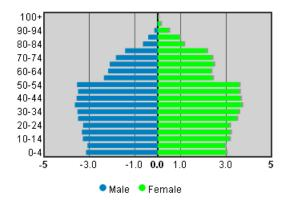
Data



Population Pyramid, France 1950







Population Pyramid, France 2050

